

YOUR PASSPORT TO KAPALUA RESORT TRAILS

SAFETY & IMPORTANT INFORMATION

With all there is to experience during your stay, we ask you enjoy Kapalua Resort's trails safely and responsibly using the following guidelines:

STAY ON MARKED TRAIL

Most accidents happen when hikers leave the established trail and disregard warning signs. If you are uncertain about a trail, turn around and return the way you came.

BRING WATER

Carry at least 2 liters of water per person for a full day hike; dehydration can be serious.

HIKE WITH A PARTNER

Don't hike alone. Keep track of each other and re-group near junctions or when the trail gets obscure.

AVOID UNDUE RISKS

Climbing rocks and following narrow ridgelines or gulches off the trail can place you in danger-don't take the chance.

MONITOR THE WEATHER

Be mindful of quick weather changes especially when hiking along the mountain tops or ridges.

WATCH THE TIME

Hawai'i does not have daylight savings time and night falls quickly. If you are caught in the dark, stay where you are and use your cell phone to call Security at 808-665-9101.

WEAR PROPER CLOTHING

Wear closed toe shoes and dress in layers to protect your skin from the sun. A hat, sunglasses, sunscreen and light raingear are recommended.

EXPLORE THE MOUNTAIN TO THE SEA ALONG THE KAPALUA TRAIL SYSTEM

Explore lands rich in history filled with flora and fauna found no where else on earth. Our mountain trails offer spectacular views as they wind around the Maunalei Arboretum, across ridges and through a former golf course. Our Coastal Trail provides an accessible shoreline corridor for viewing abundant marine life and scenic ocean panoramas. Look for *green sea turtles*, *dolphins* and *humpback whales* frolicking in the Pailolo Channel.

Along parts of the coastal trail you may find nesting seabirds called 'ua'u kani. Every year they return to raise their young; while the adults forage for food, their fuzzy gray chicks wait patiently in lava rock burrows along the shore. Please be respectful of their habitat and stay on the trail. Today, native seabirds are protected by federal law.

We invite you to enjoy the natural beauty and resources and ask that you to please respect nature and leave a minimal impact along the way.

Mahalo!





Coastal Trail

At the ocean's edge throughout Kapalua Resort, the Coastal Trail runs north from award-winning Kapalua Bay Beach, across the sand dunes at picturesque Oneloa Bay, through The Ritz-Carlton, Kapalua's scenic grounds to popular D.T. Fleming Beach Park. When completed, the 3.5-mile trail will reach historic Honolua Bay, where the voyaging canoe Hokule'a began its maiden voyage to Tahiti, launching the Hawaiian cultural renaissance in spring 1976, and where surfers all over the world come over to enjoy its winter swell.

WHAT TO KNOW BEFORE YOU GO:

Access: Walkers, hikers and beachgoers can access the Coastal

Trail from Kapalua Bay Beach, The Bay Villas beach access parking lot, Oneloa Beach, The Ritz-Carlton,

Kapalua or D.T. Fleming Beach Park.

Hours: Sunrise to Sunset

Parking: At Kapalua Bay, Oneloa Beach and D.T. Fleming Beach

areas as well as at The Ritz-Carlton, Kapalua.

RESTROOMS: Available at Kapalua Bay and D.T. Fleming Beach Park

TRAIL RULES:



Stay on Trail



Carry Out All Litter



No Bicycle or Off-Road Vehicles



Do Not Pick Natural Materials



No Smoking



No consumption of Alcoholic Beverages



Trail Closed from Sunset to Sunrise



Dogs on leash

Village Walking Trails

A network of walking trails follows the established cart path system located on Kapalua Resort's former Village Golf Course. These scenic trails offer the opportunity to soak in the majestic landscape of Mauna Kahalawai (the West Maui Mountains) at a relaxed pace. Stunning panoramic views of the neighboring islands and a hidden lake with ducks awaits those who venture to the top of the course.

The Village Walking Trails offer three suggested trail routes, ranging from Easy to Difficult.

WHAT TO KNOW BEFORE YOU GO:

Access: Trail start and check-in is located at the concierge desk

in the Kapalua Village Center. A release form must be

filled out prior to entering the trails.

Hours: Sunrise to Sunset

PARKING: At the Kapalua Village Center

Restrooms: Not Available

TRAIL RULES:



Dogs on Leash




No Smoking



Carry Out All Litter



Trail Closed from Sunset to Sunrise





Honolua Ridge & Maunalei Arboretum Trails

Throughout the Maunalei Arboretum you'll discover plants from around the world as well as native Hawaiian plants. The Maunalei Arboretum was created 80 years ago by D. T. Fleming, the visionary plantation manager of Honolua Ranch. He traveled the world seeking new plant and tree species that would complement his island home and planted them like a lei encircling the mountain top.

The Maunalei Arboretum offers three suggested trail routes, ranging from Easy to Moderate.

WHAT TO KNOW BEFORE YOU GO:

ACCESS: Since the Maunalei Arboretum is located above a private and

> gated neighborhood, hikers can only access the trails by the Shuttle. Cars are not permitted. Shuttle pickup is located

at the Kapalua Village Center.

HOURS: Sunrise to Sunset

TRAIL SHUTTLE Multiple departures daily

SCHEDULE: Please see the back cover of booklet for Shuttle schedule

808-665-9110 SHUTTLE:

Available at Trail Start RESTROOMS:

TRAIL RULES:



Carry Out All Litter



Trail Closed from Sunset to Sunrise



Natural

Materials



Vehicles







No Smoking

Do Not Pick No Bicycle or No Dogs Off-Road

Mahana Ridge Trail

From mauka to makai, this spectacular ridge connects the Maunalei Arboretum to D.T. Fleming Beach Park. With amazing views of Mokupe'a and Honokahua Gulches, hikers now have the option to hike back to the Resort or to take the Shuttle from the Maunalei Arboretum. For the physically fit, and for those who like a challenge, hikers can trek uphill to the Maunalei Arboretum and catch the Shuttle back to the resort.



WHAT TO KNOW BEFORE YOU GO:

Access: To access Mahana Ridge Trail from the top, hikers must take the

Shuttle to the Maunalei Arboretum. Please see Maunalei

Arboretum description for more information.

From Kapalua Resort, check-in at the concierge desk in the

Kapalua Village Center.

Hours: Sunrise to Sunset

PARKING: Available at D.T. Fleming Beach Park

RESTROOMS: D.T. Fleming Beach Park

TRAIL RULES:



Carry Out All Litter



Trail Closed from Sunset to Sunrise



Do Not Pick Natural Materials




No Bicycle or Off-Road Vehicles

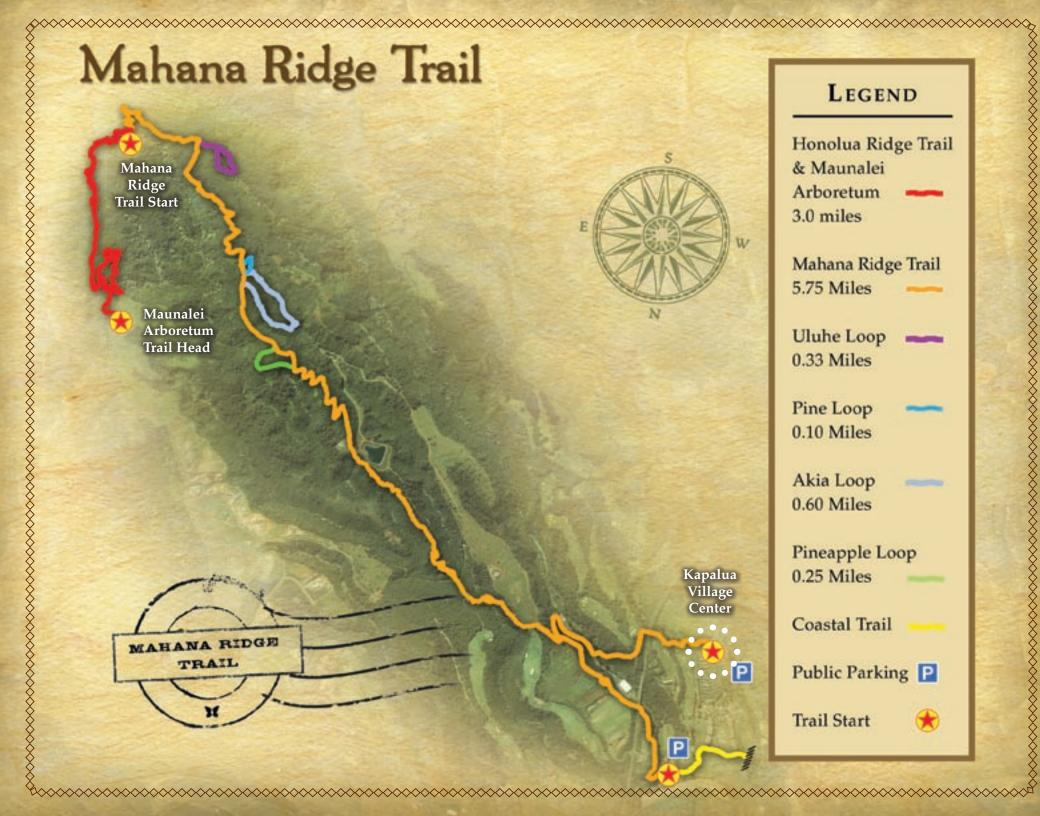


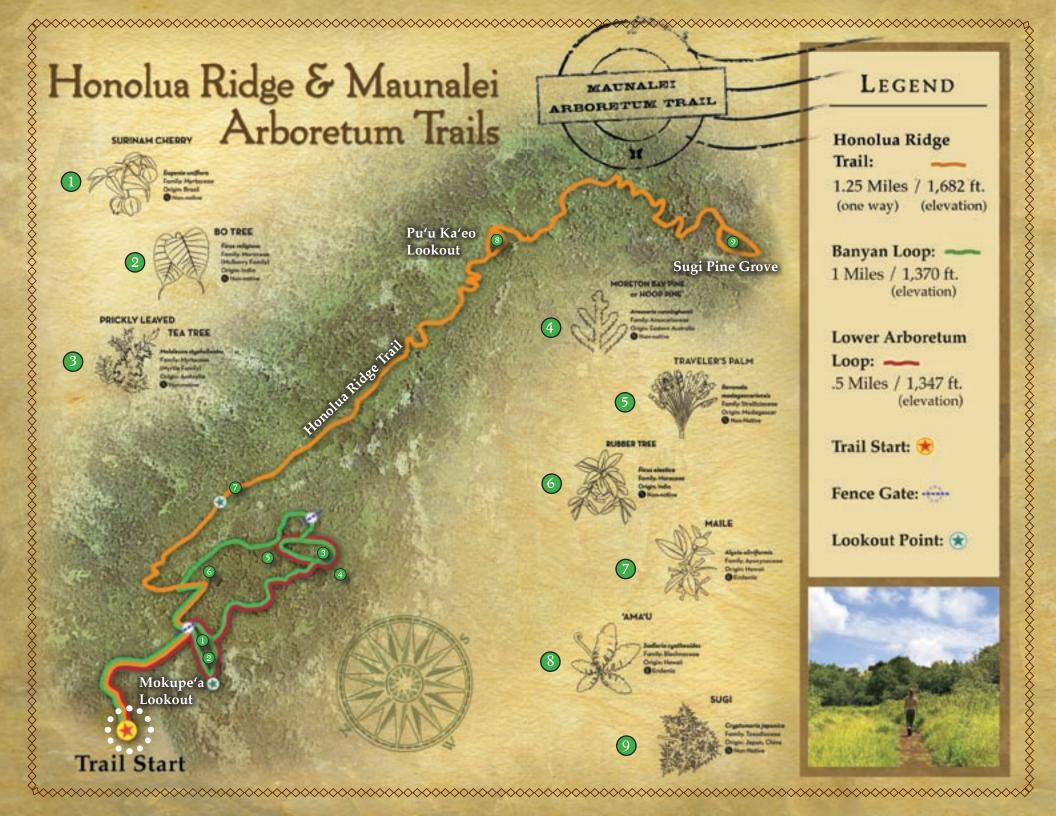
No Dogs No S

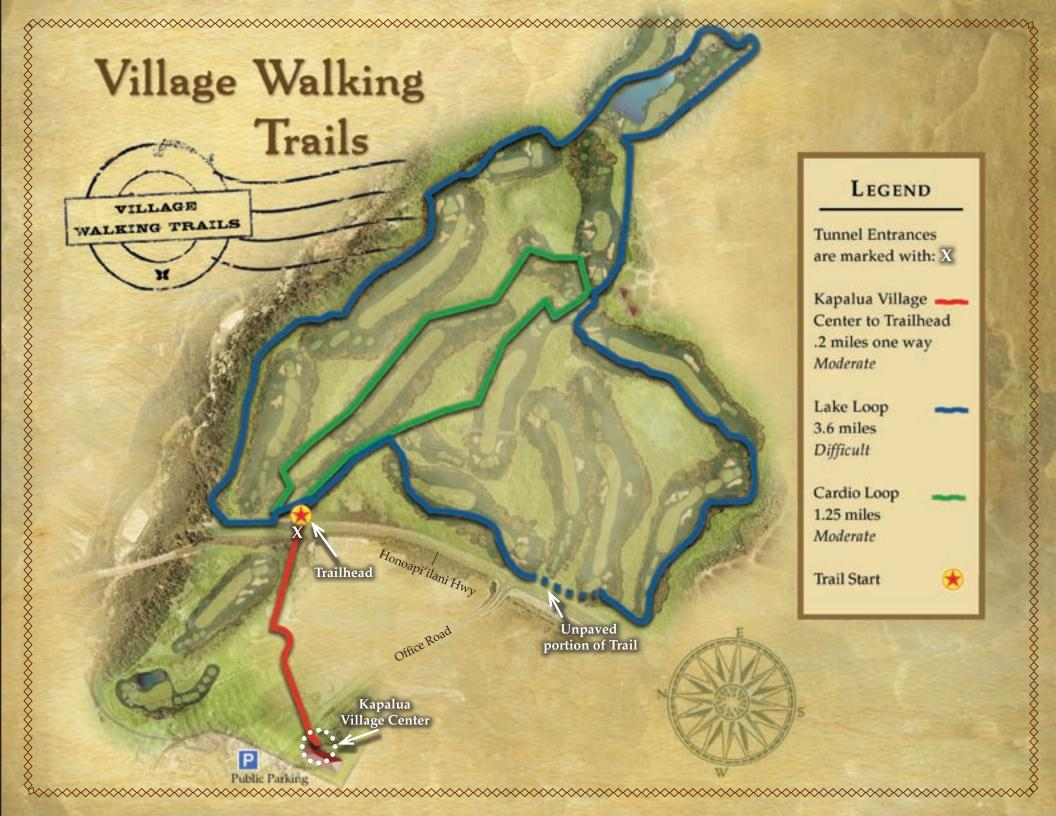


No Smoking











We invite you to explore Kapalua Resort's distinct ecosystems. Hike up mountain paths flush with ferns and native trees or gaze across the coast to the islands in the distance.

SHUTTLE SCHEDULE:

Kapalua Village Center Pick Up 9:30 a.m. | 11:30 a.m. | 1:30 p.m.

Maunalei Arboretum Pick Up 9:50 a.m. | 11:50 a.m. | 1:50 p.m.

CONTACT INFORMATION:

Hiking & Walking Trails	808-665-4386
Resort Shuttle (6 a.m11 p.m.)	808-665-9110
Resort Security	808-665-9101
Doctors on Call (Kapalua)	808-669-7676



Maui Land & Pineapple Co., Inc is currently permitting use of its trail system for recreational purposes without charge. Under Hawai'i state law, it has no duty to keep these areas safe for entry or use by others for recreational purposes or to give any warnings of a dangerous condition, use structure, or activity on such lands. Photography is only permitted for personal use and enjoyment, not for commercial purposes.

